Thunder Bay Point in Time Count Data 2016

Gender Identity



MALE 69.71%



FEMALE 29.56%



TRANSGENDER

0.73%

Non-Surveyed Dependent Children





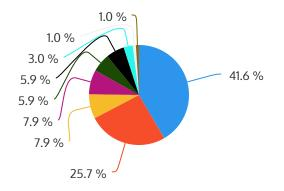
Total Veterans - 13 Total Immigrants - 3

New to Thunder Bay within the past year - 80





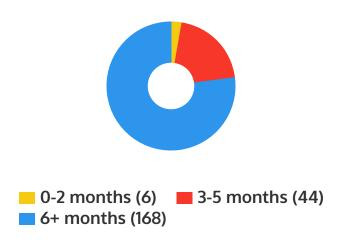
SOURCES OF INCOME

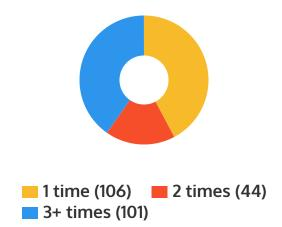


- **ONTARIO WORKS**
- **ODSP (DISABILITY BENEFITS)**
- NO INCOME
- MONEY FROM FAMILY/FRIENDS
- **EMPLOYMENT**
- INFORMAL EMPLOYMENT (BOTTLE RETURNS, PANHANDLING)
- **SENIORS BENEFITS**
- **WSIB**
- **EMPLOYMENT INSURANCE**

How long have people been homeless?

How many times have people been homeless?





Where are people sleeping tonight?

Thunder Bay 2016 Point in Time Count



REPORTED REASONS FOR HOUSING LOSS

